COMPUTER ACCOUNTING WITH QUICKBOOKS 2018

Donna Kay

CHAPTER 8
EMPLOYEES AND PAYROLL

SECTION 8.1 SATNAV

QB SatNav QB SETTINGS Company Settings Chart of Accounts QB TRANSACTIONS > Money in Money out > **Banking Customers & Sales Vendors & Expenses Employees & Payroll QB REPORTS** Reports

CHAPTER 8 OVERVIEW

- Payroll Setup
- Payroll Processing
- Transfer Time to Sales Invoices
- Payroll Reports

PAYROLL SETUP

Payroll setup requires:

- Turn on QuickBooks Payroll (Employees menu, Payroll Setup)
- Turn on Time Tracking preference (Edit menu, Preferences, Time & Expenses)
- Set up Employees List (Employees menu, Employee List)

EMPLOYEE NAVIGATION AND PAYROLL PROCESSING

4 main steps to processing payroll using QuickBooks:

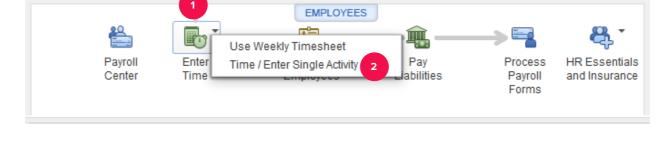
- 1. Enter Time
- 2. Pay Employees
- 3. Pay Payroll Liabilities
- 4. Process Payroll Forms



ENTER TIME

Enter time using

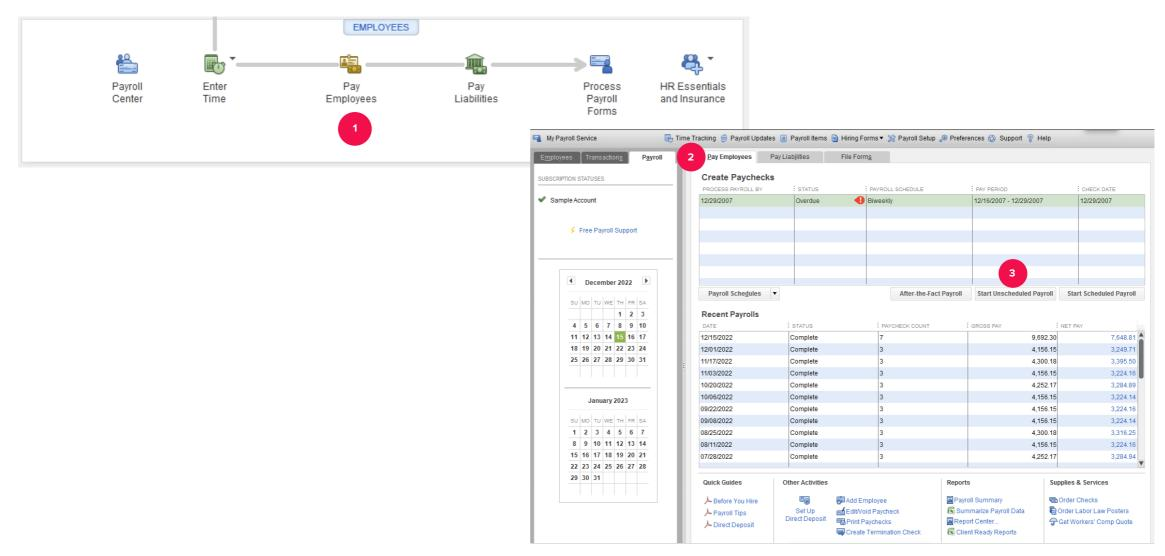
- 1. Stopwatch
- 2. Timesheet





PAY EMPLOYEES

- Calculate withholdings and employee net pay
- QuickBooks payroll services calculate withholdings automatically



PAY PAYROLL LIABILITIES

Pay payroll tax liability:

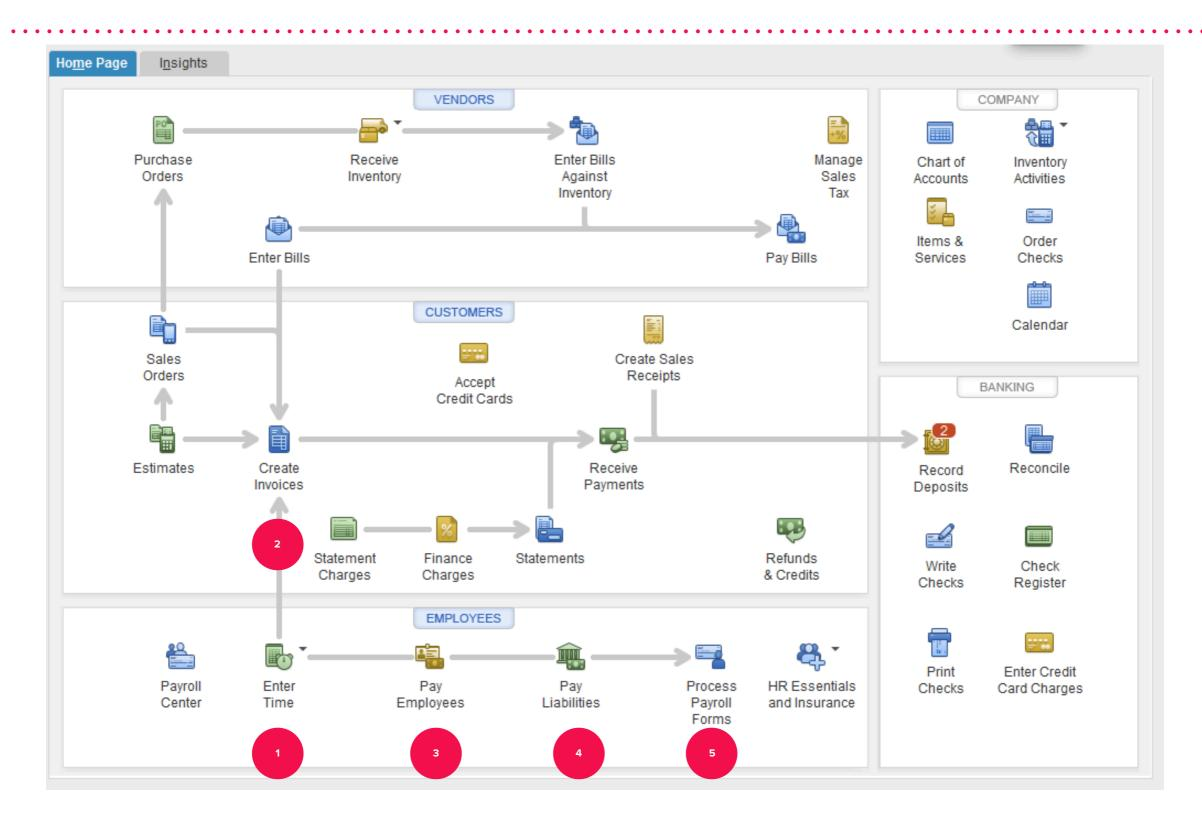
- Federal income taxes withheld
- State income taxes withheld
- Social security and Medicare, both employee and employer portions
- Unemployment taxes

FILE PAYROLL TAX FORMS

File payroll tax forms to report payroll taxes paid:

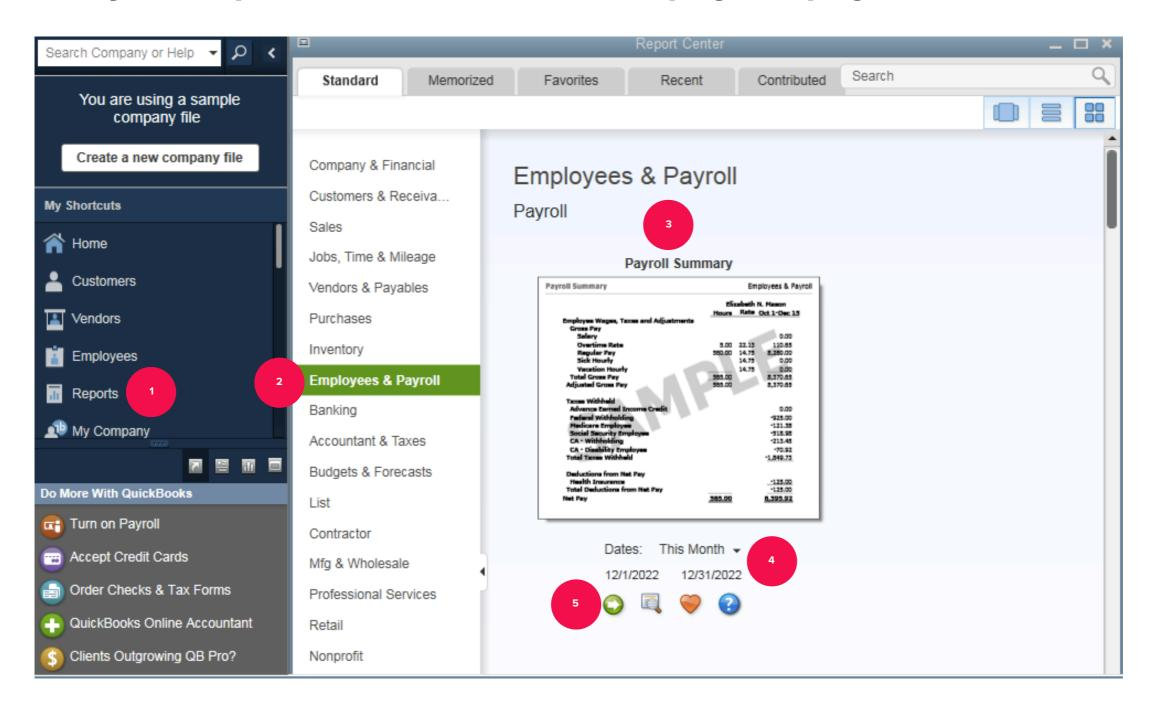
- Federal income taxes withheld
- State income taxes withheld
- Social security and Medicare, both employee and employer portions
- Unemployment taxes

TRANSFER TIME TO INVOICES



PAYROLL REPORTS

Payroll reports: How much do we pay for payroll?



TO LEARN MORE... SEE CHAPTER 8